For Light Commercial and Residential Applications

Contractor
Approval
Contractor's P.O. No.
Representative

LEAD FREE*

Series LF05Mini Water Hammer Arrestors

Sizes: 3/8" - 3/4"

The LF05 Water Hammer Arrestors are designed to eliminate water hammer. The LF05 features Lead Free* construction to comply with Lead Free* requirements.

Dishwashers, clothes washers, fast closing positive shutoff valves incorporated in the plumbing system all contribute to creating water hammer which is not only annoying but damaging to pipes and appliances. Series LF05 water hammer arrestors provide economical and effective single fixture protection from the destructive and annoying problem of water pressure shock. Utilizing piston style construction, factory charged and sealed, the Series LF05 provides automatic, repetitive control of water hammer when properly installed.

Features

- May be installed in concealed locations without access panels. They are factory air charged and are not rechargeable.
- May be installed in new or existing plumbing systems vertically, horizontally or at any angle.

Pressure – Temperature

Operating Pressure

Designed especially for use in light commercial or residential applications on lines up to 150psi (10.3 bar) working pressure.

Temperature Range

33°F to 180°F (0.6°C - 82°C)

Air Preload

60psi (4.1 bar)

NOTICE

Inquire with governing authorities for local installation requirements

*The wetted surface of this product contacted by consumable water contains less than 0.25% of lead by weight.











Model LF05-C-T

Model LF05-CXT

Model LF05-PEX-T

Models

LF05 For NPT threaded applications.

LF05-C For installations on 1/2" CTS for new or retrofit

applications.

LF05H For in-line use with washing machines, tee.LF05H-M1 For in-line use with washing machines, branch

tee

LF05-S For copper sweat applications. **LF05A-CH** For NPT threaded applications.

LF-05-C-T For either 1/4" icemaker or 3/8" lav supply tube

installation.

LF05-CXT For installation directly on supply stop either

between stub out and stop or between stop and

supply tube.

LF05-PEX-T For either 3/8" or 1/2" in-line PEX installation.

See reverse side for complete list of models.



Standards

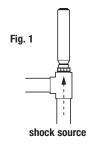


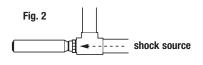
Meets requirements of ASSE Standard 1010 and listed by IAPMO.

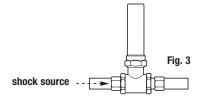
Installations

Watts Series LF05 water hammer arrestors should always be installed as close to the source of shock as possible - one unit on each hot and cold water line.

Although they function in any orientation, Figure 1, 2 and 3 show the proper installation where the shock would be absorbed most effectively.







Dimensions - Weight

Straight Models

MODEL	SIZE	CONNECTION TYPE	DIMENSION				DIMENSION WEIGHT					
			A		А		A		В			
	in		in	mm	in	mm	lbs	kgs				
LF05	3/8	NPT	55/16	136	11/8	29	0.34	0.15				
LF05	1/2	NPT	55/16	134	11//8	28	0.38	0.17				
LF05A-CH	3/4	NPT	53/8	137	11//8	29	0.43	0.20				
LF05-C	5/8	OD Comp.	41/4	107	11//8	29	0.33	0.15				
LF05-S	1/2	Sweat	53/4	146	7/8	23	0.32	0.15				
LF05-S	3/4	Sweat	47/8	124	1	25	0.33	0.15				



MODEL	SIZE	CONNECTION TYPE	DIMENSION				WEIGH	IT						
			A		Α		Α		A		В			
	in		in	mm	in	mm	lbs	kgs						
LF-05-C-T	3/8	OD Comp.	43/8	110	23/8	61	0.41	0.18						
LF05-CXT	3/8	OD Comp. x Reverse Comp. Nut	43/8	111	2 5/16	59	0.41	0.19						
LF05-PEX-T	1/2	PEX	47/16	112	21/4	57	0.42	0.19						
LF05H	3/4	Garden Hose Thread	6 7/16	163	1 ¹⁵ ⁄ ₁₆	49	0.47	0.21						
LF05H-M1	3/4	Garden Hose Thread	6%16	166	2 ¹³ / ₁₆	71	0.66	0.30						

